

Saved Version How to separate and dispose of household resources and garbage



5 Principles of rubbish disposal rules

- 1 By the sorting method!! 2 Using city designated garbage bag!!
- 3 On the collection day!! 4 Until 8:30 am!!
- **6** At the designated garbage collection point in the town!













How to divide Classification How to dispose

Lids & Labels

Styrofoam etc.

Bottles and pumps

Bags • films

Items to b at garbas **Plastic containers** packaging age





トプラ





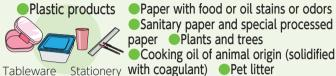


Packs



Cups





Cosmetic bottles



- then put it in the designated rubbish bag)
 - Drain food waste thoroughly before disposing of it.

If the lid is difficult to separate, leave it on.

Plastic lids should be disposed of as plastic.

Wrap sharp objects in paper before putting them out.

• If it is too dirty to clean, it cannot be recycled and

Remove labels and price stickers as much as possible.

Do not double bag (collect rubbish in a small bag and

should be disposed of in burnable garbage.

 Soak flammable items in water before disposing them Remove soil from plants and trees and allow them to dry.



指定ごみ袋

びん

伊勢崎市

指定ごみ袋



garbage





Canned

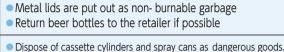
food



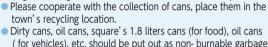




Clean up



If the label sticker cannot be removed, leave it on.



Large cans (e.g. milk cans) must be crushed before disposal.





Items

d

be

disposed

at recyclab

e

collection

place.

Cans



Beverage

cans







Crush and dispose



Items that do not fit in the designated rubbish bags should be put out as oversize waste.



・町名











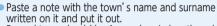


Golf equipmentSuitcasePruned tree etc.

WardrobeCupboardDeskChair

Electric KotatsuBicycleStroller





Pruned trees should be 1 m or less in length and less than 10cm in thickness, bundled in a diameter of 30cm or less, and tied in two places with a string.

Remove batteries from the main unit Use up all the fuel and empty it.



Newspaper / leaflet



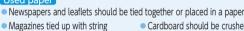
Paper boxPostcards / envelopes











Newspapers and leaflets should be tied together or placed in a paper bag.

Cardboard should be crushed and then tied with string.

Paper cartons: ①Wash inside ②Open ③Dry ④Tie with string

Collect miscellaneous items in a paper bag and fasten them in two places with gum tape, etc.

Wash and dry thoroughly Pold up and place in a designated bag for cans

Tie the designated bag tightly

*If it is raining on the collection day, or rain is forecast, dispose of it the following month, or in a resource storage facility.



Clothes

Waste

cooking oil

Hazardous









Remove any

solids from the oil

Calendar etc.



Pour in to a plastic

bottle container

Disposable lighter





3Close the cap

tightly

Oil / Gas Lighter





• Put out in a net bag that is installed at a resource collection site in the town block.

*There is no designated garbage bag for PET bottles. Dispose of labels and caps as plastic.v

• 📆 Those with the plastic mark are put out as plastic

Place it in containers at the town's resource collection points

Even expired or unopened products can be disposed of. Dispose of solid vegetable oil as burnable garbage.

Animal cooking oil should be solidified with a coagulant and disposed of as burnable garbage.

For mineral oil (engine oil, kerosene, etc.), consult your dealer.

Put each item in a container at a resource collection point in the town *Do not put out trash that cannot be collected.

 Dispose of cassette cylinders and spray cans without making holes. • If the contents cannot be used up and cannot be emptied, consult





Cassette cylinders

Spray cans



Mercury type

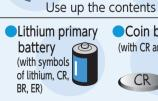
Blood pressure monitor)

Salad oil

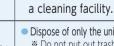
Rapeseed oil

Sesame oil etc.









- Dispose of only the unit in the containers at the collection points in the town * Do not put out trash that cannot be collected.
- Take boxes and bags and sort them properly. ■ Button battery (with SR, PR, LR symbols) Use of cooperating shops of the battery industry
- Small rechargeable battery Dispose of it in special collection boxes in some public facilities





Items to be brought into the cleaning facility (charged)

- Large primary garbage (moving, general cleaning) Mattress, sofa
- (with spring or magnet) Tatami mats (up to 16 sheets)
- Massage chair etc.

Items that require prior confirmation

- Mortar(made of wood or stone)
- Lime Oil heater
- •Wire rope etc.

Garbage generated by business activities (companies, offices, restaurants, shops, etc.), regardless of its quantity or type, [cannot be disposed at the garbage collection point (garbage station or recyclable collection point)! It is the responsibility of the business owner to dispose of it properly in accordance with the law!

- How to dispose of general industrial waste Bring it by yourself to the cleaning facilities
- Ask a licensed company for collecting and transporting general waste in Isesaki City



Garbage Recycling Center 21 2 0270-32-3166 Recycling Division **☎** 0270-27-2732

(Location:954 Shibamachi)

伊勢崎市ごみの分け方出し方

[Garbage] when mixed [Recyclable] when separated

