

# • How to separate and dispose of household resources and garbage



## **5 Principles of rubbish disposal rules**

- 1 By the sorting method!! 2 Using city designated garbage bag!!
- On the collection day!! Until 8:30 am!!
- 6 At the designated garbage collection point in the town!













## How to divide Classification How to dispose دائ Collect caps in a For beverages Put it in a designated bag for non-burnable garbage te plastic bag and put For liquor (including plastic bags with caps) 指定ごみ袋 them in the same bag For seasonings S Labels are put out as burnable garbage もえないごみ • Label and cap used to collect plastic Markers of 23 If there is a plastic mark, put it out as burnable garbage Pet bottles the items to Rinse inside (pet) bottles. to Beverage Food bottles Regular medicine Cosmetic bottles If the lid is difficult to separate, leave it on be bottles bottles If the label sticker cannot be removed, leave it on 指定ごみ袋 Plastic lids should be disposed in burnable garbage びん Q Metal lids are put out as non- burnable garbage **Bottles** S Return beer bottles to the retailer if possible Nutrition drinks, wine, etc. 伊勢崎市 Jams, instant coffee etc Clean up posed Beverage Dispose of cassette cylinders and spray cans as dangerous goods Confectionery Tea canister Canned Large cans (e.g. milk cans) must be crushed before disposal Please cooperate with the collection of cans, place them in the 指定ごみ袋 75town's recycling location at Dirty cans, oil cans, square's 1.8 liters cans, oil cans (for vehicles). Juices, alcoholic beverages, Cans Markers of the items to be sorted Crush and dispose 伊勢崎市 Clean up etc. should be put out as non-burnable garbage garba Metal productsHome appliances Cutlery Dirty bottles and cans Dispose of cassette cylinders and spray cans as dangerous goods Square's 1.8 liters cans Dangerous items, such as knives and broken items, should be Pottery and porcelain 指定ごみ袋 wrapped in paper and marked "dangerous" in red Made of glassLight bulbsBath mat もえないごみ Non burnable Items that do not fit in the designated rubbish bags should be Wrap dangerous things in paper 90 Tyres chains (Metal)Umbrellas put out as oversize waste garbage 伊勢崎市 Cooking utensils Printers, microwaves and write "dangerous" in red. Iron arrays (Dumbbells) etc. station Paper with food or oil stains or odors Drain food waste thoroughly before disposing of it Non-recyclable clothing kitchen Pruned tree Sanitary paper and special processed paper waste Wrap sharp objects in paper before putting them out 指定ごみ袋 Plants and trees Soak flammable items in water before disposing them Cooking oil of animal origin Pruned trees should be no longer than 70cm in length, no もえるごみ **Burnable** Do not put pruned wood in (solidified with coagulant) thicker than 15cm, and no larger than 30cm in diameter, garbage the designated garbage bag tied in two places with string torn clothing Pet litter etc. Drain well Boots Household goods Futon Electrical, oil, gas Please take out your garbage within the time designated by the and furniture appliances ■Wardrobe ■Cupboard ■Desk ■Chair administrative district Remove batteries from the main unit Electric KotatsuBicycleStroller Oversized Use up all the fuel and empty it SW Golf equipmentTires / Wheels etc. waste Chests of drawers Mattresses to Newspapers and leaflets should be tied together or placed in a paper bag Newspaper / Magazine Cardboard Paper pack T-shirtDress be Magazines tied up with string Cardboard should be crushed and then tied with string Suit Towels Blanket leaflet [ Paper cartons : • Wash inside ②Open ⑤Dry ④Tie with string Sheets Curtain Hat Used paper Collect miscellaneous items in a paper bag and fasten them in two places with gum tape, etc Q Plush toys Bag etc. Miscellaneous paper (papers other than newspapers, magazines, cardboard, and paper packs) Tie the designated bag tightly Copy paperLeafletsPaper bagWrapping paper \*If it is raining on the collection day, or rain is forecast, dispose of it the following month, Clothes ●Paper box ●Postcards / envelopes ●Calendar etc. or in a resource storage facility.



at

recyc

D

lection

Foam tray

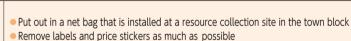












If it is too dirty to clean, it cannot be recycled and should be disposed of in burnable



Hazardous

materials



Cassette cylinders

Spray cans

Refrigerator / freezer

Washing machine / clothes dryer



Sesame oil etc.



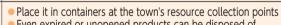
away from fire

and in a well-

ventilated area.







Even expired or unopened products can be disposed of Dispose of solid vegetable oil as burnable garbage

Animal cooking oil should be solidified with a coagulant and disposed of as

For mineral oil (engine oil, kerosene, etc.), consult your dealer

Put each item in a container at a resource collection point in the town \*Do not put out trash that cannot be collected

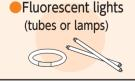
Dispose of cassette cylinders and spray cans without making holes If the contents cannot be used up and cannot be emptied, consult a

Dispose of only the unit in the containers at the collection points in the town \*Do not put out trash that cannot be collected Take boxes and bags and sort them properly Button battery (with SR, PR, LR symbols) ▶ Use of cooperating shops of the battery

■ Small rechargeable battery ▶ Dispose of it in special collection boxes in some



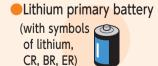
(including outdoor unit)





Industrial waste Auto parts Oil (machine oil) Gasoline / kerosene Drums Lumber, timbers, logs

Use up or dispose of the contents completely.

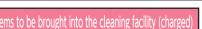




Chemicals agents

Gas cylinder

Use up the contents



- Large primary garbage (moving, general cleaning)
- Mattress, sofa(with spring or magnet) Tatami mats (up to 16 sheets)
- Frame Massage chair
- Panel heater etc.

Please call the following cleaning facilities to confirm before bringing in your garbage.

Kiryu City Cleaning Center **☎0277-74-1010** Location: Kiryu City Niisatochono 461

Garbage generated by business activities (companies, offices, restaurants, shops, etc.), regardless of its quantity or type, [cannot be disposed at the garbage collection point (garbage station or recyclable collection point)! It is the responsibility of the business owner to dispose of it properly in accordance with the law!

■ How to dispose of general industrial waste

 Bring it by yourself to the cleaning facilities Ask a licensed company for collecting and transporting general waste in Isesaki City



Contact

Recycling Division

Items difficult to carry Piano Storage room etc. Medical waste Injection needle Syringe etc.

**☎** 0270-27-2732

Agricultural waste material Pesticide Agricultural equipment Corrugated board Vinyl house (seat /pipe) etc.

**© 0270-32-3166** (Location:954 Shibamachi)

Others Button battery Soil / mud / gravel etc.

[Garbage] when mixed [Recyclable] when separated



Construction waste etc.